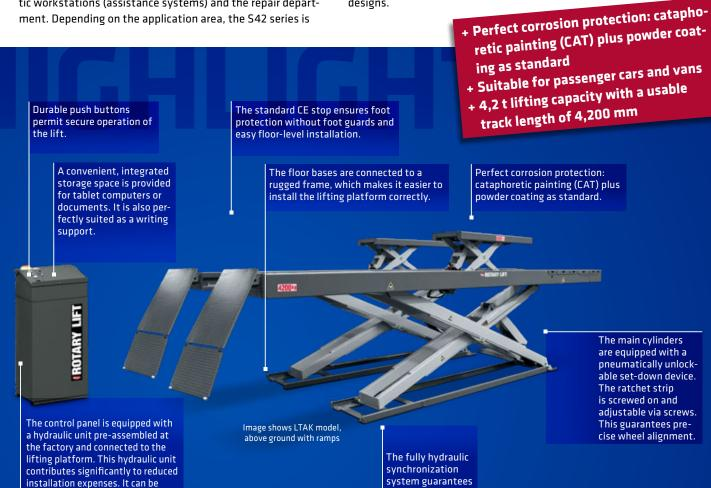
SCISSOR LIFT

4.2 T, ELECTROHYDRAULIC

The S42 series scissor lifts are excellent multipurpose lifts for the receiving area, for wheel alignment activities, for diagnostic workstations (assistance systems) and the repair department. Depending on the application area, the S42 series is

available in four basic versions as well as both inground and above-ground (additional ramps required, see Accessories) designs.



HIGHLIGHTS IN DETAIL



placed on the left or the right.











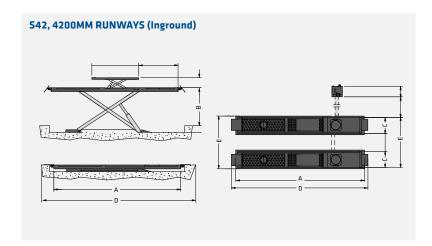


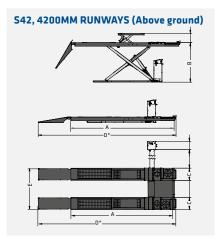
1 Integrated recesses with stainless steel pads in the driving surface enable the use of turntables and play detector PD8.

a perfect levelling.

- 2 Sturdy plastic balls of the pneumatically lockable sliding plates allow for reliable and smooth operation and ensure a long service life.
- 3 Smartly designed roll-back guards allow the full length of the track to be used.
- 4 In order to accommodate both small and large vehicles possible, the wheel-free lift of all LT models is equipped with an extractable, stepless platform extension.
- 5 A galvanized running rail is fitted for the use of an additional jacking beam.
- 6 The recesses can be closed completely when no rotary disk is being used.







Models wit	h
play detector	PD8

	Model	S42N42CAT-I	S42NAK42CAT-I	S42LT42CAT-I	S42LTAK42CAT-I	S42LT42CAT-PD8-I	
Α	Length of runways	4.200 mm	4.200 mm	4.200 mm	4.200 mm	4.200 mm	
В	Max. lifing height at floor level	1805 mm	1805 mm	1805 mm	1805 mm	1805 mm	
_	Lifting time	47 s	47 s	47 s	47 s	47 s	
	Lowering time	40 s	40 s	40 s	40 s	40 s	
	Rated load capacity	4200 kg	4200 kg	4200 kg	4200 kg	4200 kg	
	Lifting height max.	2100 mm	2100 mm	2100 mm	2100 mm	2100 mm	
C	Width of runways	615 mm	615 mm	615 mm	615 mm	615 mm	
	Driving power	2,6 kW	2,6 kW	3,5 kW	3,5 kW	2,6 kW	
	Power supply	400 V 50 - 60 Hz					
	Lift Table	not possible	standard	not possible	standard	not possible	
	Rated load capacity of Lift Table			3500 kg	3500 kg	3500 kg	
	Lifting height of lift Table			490 mm	490 mm	490 mm	
	Lifting time - Lift Table			5 s	5 s	5 s	
	Lowering time of lift Table			10 s	10 s	10 s	
	Length of lift Table			1390-2010 mm	1390-2010 mm	1390-2010 mm	
D	Length	5030 mm	5030 mm	5030 mm	5030 mm	5030 mm	
Е	Width	2130 mm	2130 mm	2130 mm	2130 mm	2130 mm	
	Installation depth	300 mm	300 mm	300 mm	300 mm	300 mm	
	Weight	1580 kg	1580 kg	1720 kg	1770 kg	1710 kg	
	Article number	820671	820673	820664	820668	820665	

Above-ground designs available in conjunction with above-ground kit S50 (overall length: 7,320 mm)

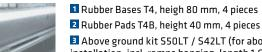
ACCESSORIES











Above ground kit S50LT / S42LT (for above ground installation, incl. ramps hanging, length 1.60 m and cover plates)

Art. No. S42AKA2 for models with wheel-free lift, Art. No. S42AKA5 for models without wheel-free lift

- 4 Lighting kit, 4 LED units, 24 V
- 5 Jacking Beam, capacity 2600 kg
- 5 Above ground kit S50LT / S42LT (for above ground installation, incl. long ramps hanging, length 1.90 m and cover plates)

Art. No. S42AKA6 for models with wheel-free lift, Art. No. S42AKA7 for models without wheel-free lift

+ Further accessories: see price list



